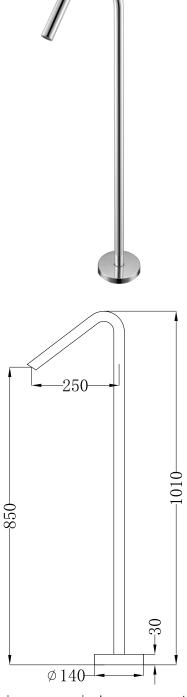


Bianca Floormount Bath Spout



Dimensions are nominal measurements only.



SPECIFICATION

PRODUCT CODE YSW2219-03A

WELS RATING N/A

WATERMARK LICENSE WM-060073

TEMPERATURE RATING MIN 1°C-MAX 75°C

PRESSURE RATING MIN 150KPa-MAX 500KPa

FINISH



MAINTENANCE AND CARE

All surfaces should be cleaned with mild liquid detergent or soap and water.

Do not use cream cleaners or citrus based cleaning products, as they are abrasive.

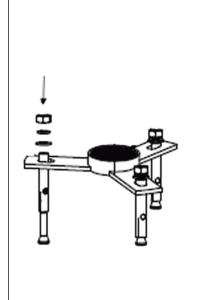
Use of unsuitable cleaning agents may damage the surface. Any damage caused in this way will not be covered by warranty

PACKING INCLUDES

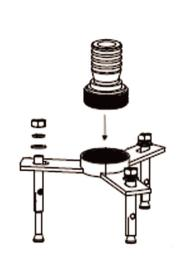
- 1x spout
- 1x triangle bracket
- 1x manual
- 1x cover plate
- 1x glove
- 3x dynabolt

Nero

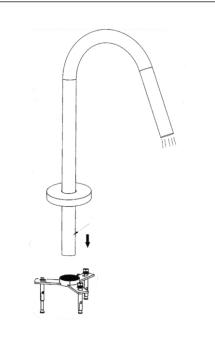
Install Instruction



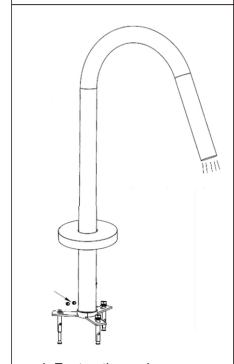
1. Fixing the triangle part by screw nuts and washers.



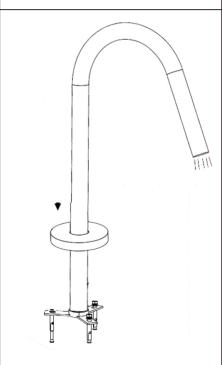
2. Put the adapter connect into the triangle.



3. Press down the freestanding spout.



4. Fasten the grub screws.



5. Press down the flange plate.

